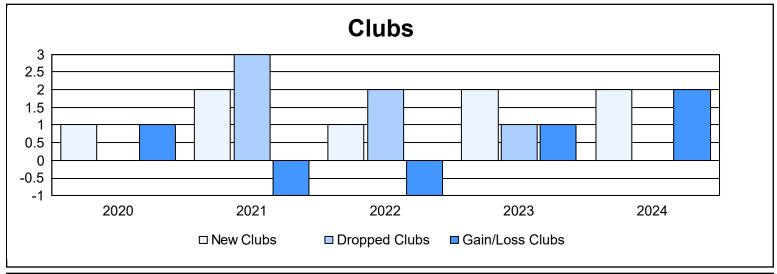
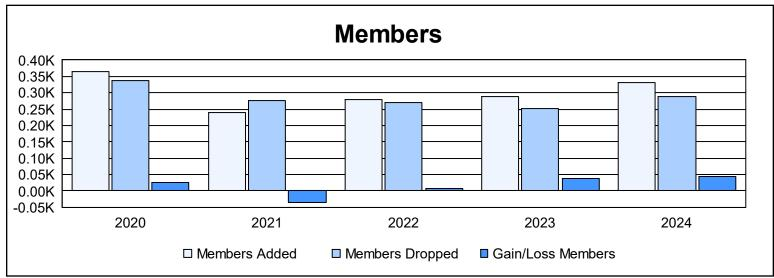
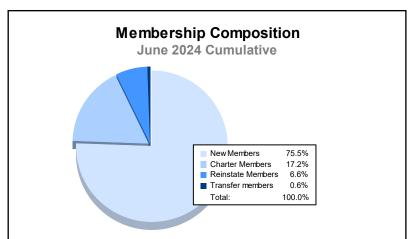
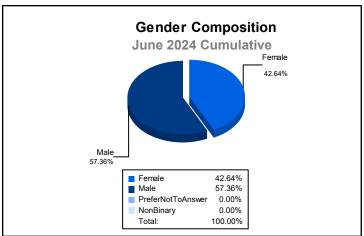
District 354 H As of June 2024 Cumulative

Year	New Clubs	Dropped Clubs	Gain/ Loss Clubs	New Members	Charter Members	Reinstate Members	Transfer Members	Total Member Added	Total Members Dropped	Gain/ Loss Members
2019-2020	1	0	1	266	56	40	2	364	338	26
2020-2021	2	3	-1	167	62	10	2	241	275	-34
2021-2022	1	2	-1	227	29	18	4	278	271	7
2022-2023	2	1	1	221	50	16	2	289	251	38
2023-2024	2	0	2	250	57	22	2	331	287	44
Average	2	1	0	226	51	21	2	301	284	16









MBR0065 Page 2 of 2 8/14/2024 5:23:08PM